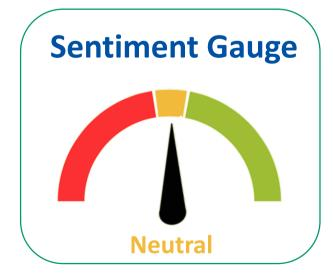






- Nifty is trading in a range from few days which indicates a tug of war between buyers and seller.
- The narrow range for Nifty is between 21950-22300, for any decisive move the Index need to close below/above the mentioned level.
- BNF close near the high forming a positive candle.
- BNF is trading in a range for any decisive move BNF need to trade above/below range mentioned yesterday.

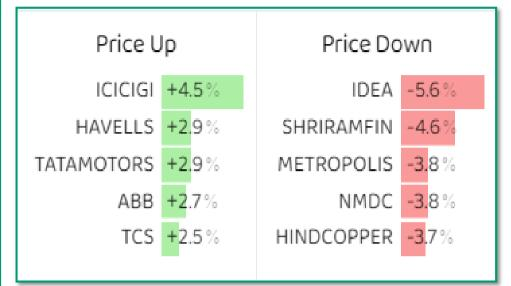
Global Market: Dow Jones Futures 38,959.59 -12.82-0.03(2B Feb) DerNed 5,078,18 8.65 0.17 **S&P 500** (28 Feb) DerNed Nasdaq (28 Feb) Derived 16,035.30 59.05 0.37 7,683.02 -1.28-0.02FTSE (27 Feb) **CAC** (27 Feb) 7,948.40 18.58 0.23 **DAX** (27 Feb) 17,556.49 133.26 0.76

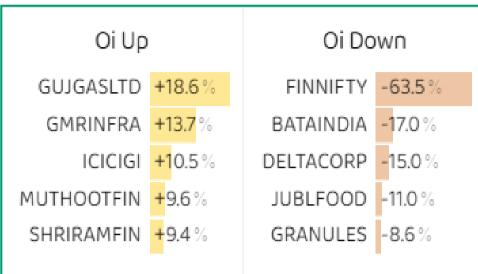


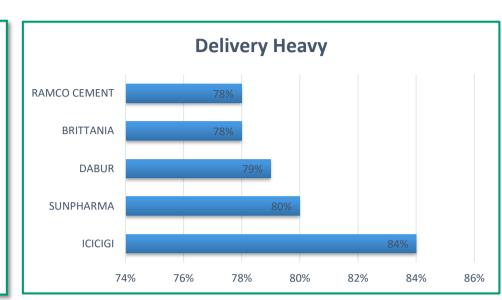
FII - DII Activities:

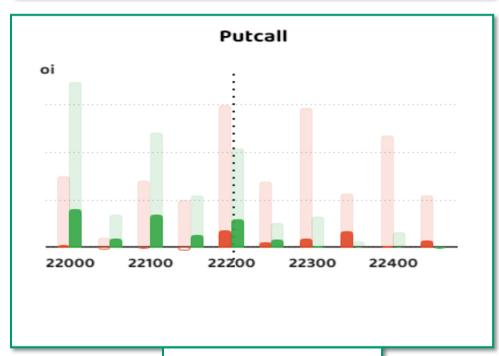
Activity	FII (Cr)	DII (Cr)		
Cash	-1509.16	2861.56		
Future	139.12	-		
Option	-30816.81	-		

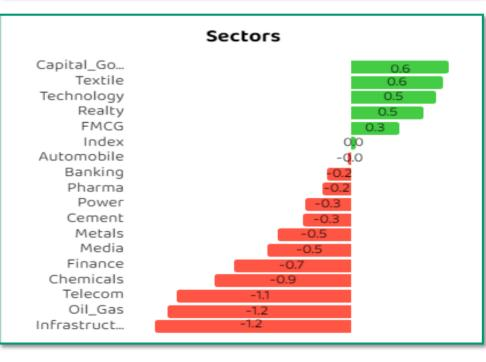


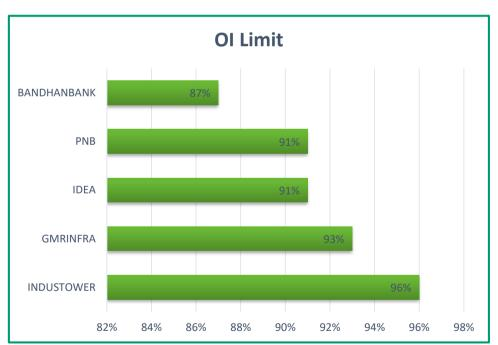










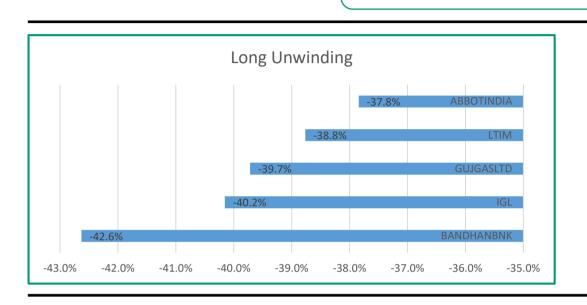


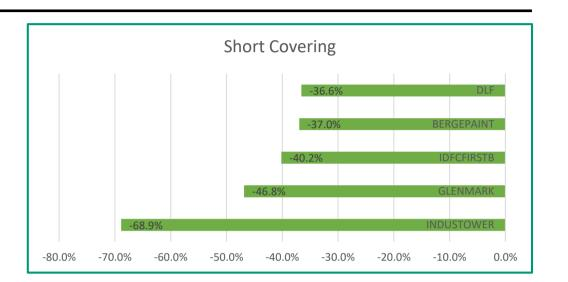


Advance Decline A/D Ratio
86 101 0.85



Open Interest





Economic Calendar

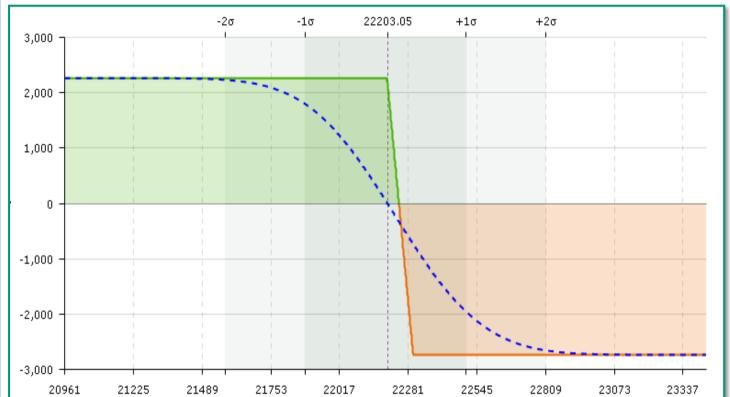
Time	Event	Expected	Previous
19:00:00	USD- GDP (QoQ) (Q4)	3.3%	4.9%
21:00:00	USD- Crude Oil Inventories	1.800M	3.514M
21:00:00	GBP- BoE MPC Member Mann		
22:30:00	USD- FOMC Member Bostic Speaks		
23:15:00	USD- FOMC Member Williams Speaks		



Call of the day (Cash)



Call of the day (Option)



BUY: Bajaj consumer care : Above: 239 SL : 235.50 TP : 250

Rational: Price is currently near range low wherein previously it has bounced from same demand zone,On momentum front RSI is

above 60 suggesting strength on higher side.

Negative

Expiry 29th Feb 24

Nifty: sell 1* 22200 CE& Buy 1* 22300

Breakeven: 22246 SL: 22302

Approx. risk: 1400 Approx reward: 2850



Nifty 50 Snapshot

			my oo onapo.				
Script	LTP	CHNG	%CHNG	R1	R2	S1	S2
NIFTY 50	22,198.35	76.3	0.34	22,291	22383.27	22,105.89	22,013.43
TATAMOTORS	962.55	25.6	2.73	984	1005.493	941.08	919.61
TCS	4,100.50	99.45	2.49	4,194	4286.998	4,007.25	3,914.00
POWERGRID	293	5.2	1.81	300	306.1829	286.41	279.82
INDUSINDBK	1,492.00	25.5	1.74	1,518	1543.532	1,466.23	1,440.47
SUNPHARMA	1,579.55	22.6	1.45	1,604	1627.633	1,555.51	1,531.47
CIPLA	1,490.55	20.7	1.41	1,506	1520.997	1,475.33	1,460.10
EICHERMOT	4,002.00	49.05	1.24	4,051	4100.759	3,952.62	3,903.24
JSWSTEEL	818.5	9.75	1.21	828	838.1385	808.68	798.86
BHARTIARTL	1,123.30	13.25	1.19	1,142	1160.721	1,104.59	1,085.88
TATASTEEL	144.2	1.55	1.09	146	147.4334	142.58	140.97
TITAN	3,659.00	36.5	1.01	3,697	3735.634	3,620.68	3,582.37
HDFCLIFE	582	5.65	0.98	595	607.8161	569.09	556.18
HINDALCO	510	4.95	0.98	515	520.7201	504.64	499.28
GRASIM	2,207.80	20.9	0.96	2,227	2245.44	2,188.98	2,170.16
M&M	1,945.00	15.2	0.79	1,972	1998.403	1,918.30	1,891.60
LT	3,496.50	26.35	0.76	3,534	3572.111	3,458.69	3,420.89
ICICIBANK	1,061.50	7.3	0.69	1,074	1086.898	1,048.80	1,036.10
NESTLEIND	2,600.45	16.55	0.64	2,622	2642.974	2,579.19	2,557.93
HCLTECH	1,659.25	9.45	0.57	1,678	1696.016	1,640.87	1,622.48
APOLLOHOSP	6,617.00	33	0.5	6,684	6750.695	6,550.15	6,483.31
ITC	410.7	1.5	0.37	413	416.2432	407.93	405.16
TATACONSUM	1,181.00	3.9	0.33	1,191	1200.633	1,171.18	1,161.37
INFY	1,664.50	4.35	0.26	1,676	1687.063	1,653.22	1,641.94
BAJAJ-AUTO	8,465.00	17	0.2	8,532	8599.618	8,397.69	8,330.38



Script	LTP	CHNG	%CHNG	R1	R2	S1	S2
HINDUNILVR	2,407.45	3.2	0.13	2,420	2433.26	2,394.55	2,381.64
KOTAKBANK	1,708.20	1.9	0.11	1,720	1732.514	1,696.04	1,683.89
BRITANNIA	4,907.00	5.1	0.1	4,950	4992.728	4,864.14	4,821.27
DRREDDY	6,443.45	2.7	0.04	6,492	6539.974	6,395.19	6,346.93
HDFCBANK	1,421.90	-0.4	-0.03	1,432	1442.043	1,411.83	1,401.76
ONGC	269.75	-0.1	-0.04	273	276.9525	266.15	262.55
MARUTI	11,456.15	-10.85	-0.09	11,574	11690.91	11,338.77	11,221.39
ULTRACEMCO	9,919.00	-11.05	-0.11	10,100	10281.3	9,737.85	9,556.70
RELIANCE	2,971.00	-3.65	-0.12	2,999	3027.251	2,942.87	2,914.75
COALINDIA	441.1	-1.2	-0.27	448	454.1821	434.56	428.02
ASIANPAINT	2,859.60	-8.85	-0.31	2,874	2889.16	2,844.82	2,830.04
WIPRO	531.1	-1.8	-0.34	537	543.3556	524.97	518.84
TECHM	1,293.25	-5	-0.39	1,307	1319.985	1,279.88	1,266.51
ADANIPORTS	1,332.45	-5.7	-0.43	1,350	1368.291	1,314.53	1,296.61
SBILIFE	1,542.45	-6.7	-0.43	1,561	1579.998	1,523.68	1,504.90
AXISBANK	1,080.40	-4.8	-0.44	1,091	1101.768	1,069.72	1,059.03
NTPC	336.05	-1.55	-0.46	339	341.3519	333.40	330.75
LTIM	5,435.00	-31.15	-0.57	5,501	5567.56	5,368.72	5,302.44
BPCL	623.15	-4	-0.64	633	643.7441	612.85	602.56
UPL	484.9	-4.25	-0.87	492	498.2527	478.22	471.55
ADANIENT	3,296.00	-31.75	-0.95	3,344	3391.342	3,248.33	3,200.66
DIVISLAB	3,540.00	-37.35	-1.04	3,598	3656.133	3,481.93	3,423.87
BAJAJFINSV	1,595.00	-19.3	-1.2	1,613	1630.936	1,577.03	1,559.06
SBIN	749.5	-9.4	-1.24	763	776.7159	735.89	722.28
BAJFINANCE	6,555.40	-87.85	-1.32	6,666	6777.49	6,444.36	6,333.31
HEROMOTOCO	4,420.10	-76	-1.69	4,495	4569.433	4,345.43	4,270.77

Kunal N Kamble Sr.Technical Research Analyst

Disclosure:

Bonanza Portfolio Ltd here by declares that views expressed in this report accurately reflect view point with subject to companies/securities. Bonanza Portfolio Ltd is responsible for the preparation of this research report and has taken reasonable care to achieve and maintain independence and objectivity in making any recommendations. Bonanza Portfolio Ltd or its associates or Analyst or his relatives may or may not hold beneficial ownership of 1% or more in the subject company at the end of the month immediately preceding the date of publication of this research report.

Bonanza Portfolio Ltd operates under the regulation of SEBI RegnNo.INH100001666

Disclaimer:

This research report has been published by Bonanza portfolio Ltd and is meant solely for use by the recipient and is not for circulation. This document is for information purposes only and information / opinions/ views are not meant to serve as a professional investment guide for the readers. Reasonable care has been taken to ensure that information given at the time believed to be fair and correct and opinions based thereupon are reasonable, due to the nature of research it cannot be warranted or represented that it is accurate or complete and it should not be relied upon as such. If this report is inadvertently send or has reached to any individual, same may be ignored and brought to the attention of the sender. Preparation of this research report does not constitute a personal recommendation or take into account the particular investment objectives, financials situations, and or needs of individual clients. Past performance is not a guide for future performance. This Report has been prepared on the basis of publicly available information, internally developed data and other sources believed by Bonanza portfolio Ltd to be reliable. This report should not be taken as the only base for any market transaction; however this data is representation of one of the support document among other market risk criterion. The market participant can have an idea of risk involved to use this information as the only source for any market related activity. The distribution of this report in definite jurisdictions may be restricted by law, and persons in whose custody this report comes, should observe, any such restrictions. The revelation of interest statements integrated in this analysis are provided exclusively to improve & enhance the transparency and should not be treated as endorsement of the views expressed in the analysis. The price and value of the investments referred to in this report and the income from them may go down as well as up. Bonanza portfolio Ltd or its directors, employees, affiliates or representatives do not assume any responsibility for, or war rant the accuracy, completeness, adequacy and reliability of such information / opinions / views. While due care has been taken to ensure that the disclosures and opinions given are fair and reasonable, none of the directors, employees, affiliates or representatives of Bonanza portfolio Ltd shall be liable. Research report may differ between Bonanza portfolio Ltd RAs and other companies on account of differences in, personal judgment and difference in time horizons for which recommendations are made. Research entity has not been engaged in market making activity for the subject company. Research analyst has not served as an officer, director or employee of the subject company. Research analyst have not received any compensation/benefits from the Subject Company or third party in connection with the research report

Bonanza Portfolio Ltd .Bonanza House, PlotNo.M-2, Cama Industrial Estate. Walbhat Road ,Goregaon(E),Mumbai–400063Website:https://www.bonanzaonline.com

SEBIRegn.No.:INZ000212137

BSECM:INB011110237 | BSEF&O:INF011110237 | MSEI: INE260637836

|CDSL:a)12033500|

NSDL:a)IN301477 | b)IN301688 (Delhi) | PMS: INP000000985 | AMFI: ARN-0186